
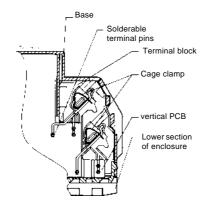
Insulated Enclosure KU 4039



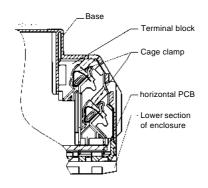




- Width 70 mm
- · Max. 32 terminals with each 2 cage clamp terminals
- Machine solderable connctions
- · Housing supplied as single parts, terminals prefitted in terminal blocks



Terminals for vertical PCB



Terminals for horizontal PCB

Technical Data

Order references:

for vertical PCB KU 4039 0050259: KU 4039.0050258: for horizontal PCB **Outer dimensions:** 70 x 90 x 58 mm

Enclosure material: PC-GF, light grey RAL 7035

Temperature stability: complying with UL 746 B: 125 °C complying with Vicat Meth. B: 148 °C ISO 306 complying with ISO 75-2 Meth. A: 138 °C Meth. B: 144 °C

Max. permitted power dissipation: 8 W at normal climate 23/50-1 ISO 554

 $R_{th} = 8 K / W$ Specific thermal resistance:

Flame retardancy

complying with UL 94: V-0 complying with IEC 60 707: BH 2-30 16 Number of terminals:

Terminal material: High grade steel / Copper alloy, tin-plated

Max. cross section for connection: 2 x 1,5 mm² solid or

2 x 1,5 mm² stranded or

2 x 1 mm² stranded ferruled DIN 46 228-1/-2/-3/-4

min. Ø 0,5 mm solid AWG 24

Insulation of wires length:

Max. contact resistance

to printed circuit board: 10 $m\Omega$ 10 A Max. current carrying capacity:

Wire fastening: Cage clamps ISO 2380-1-B0.5x3 Required tool: Screwdriver

Inner connection: Machine-solderable terminal pins for PCB

Enclosure fastener: 1) Snap-on fastener on top hat rail EN 50 022

Screw fixing M4, grid 90 mm with second clip as accessory

Contact protection complies with VBG 4

Creepage current resistancet: CTI 175

insulated material III a IEC 60 664-1

Air gap and creepage distance vertical PCB: Air gap distances: ≥ 3,3 mm IEC 60 664-1

Creepage distances: ≥ 4,5 mm

horizontal PCB:

Type of protection IEC 60 529 IEC 60 529 Enclosure: IP 20 Terminals:

Print area: 34 x 44 mm on the front and 34 x 8 mm above the terminals

See printed circuit board design

Printed circuit board:

Printed circuit board holder: Guide ribs

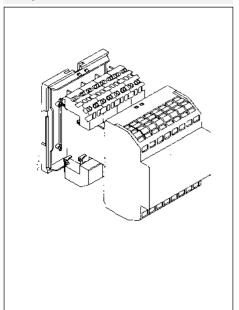
Component installation height for a vertical printed circuit board

on component side: on soldering side: < 63 mm ≤ 3 mm Net weight: 150 g

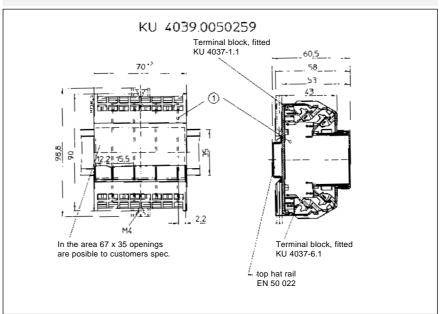
Accessories:

ET 4086-0-2: Second clip for screw fixing

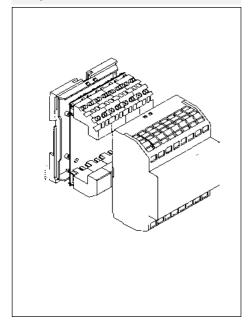
Exploded view



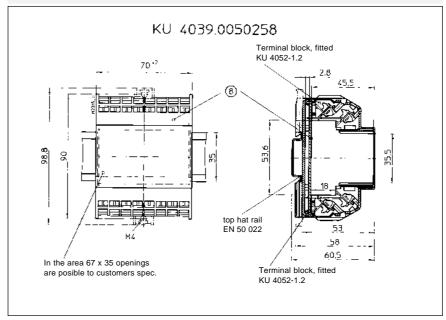
Dimensions Enclosure for vertical PCB



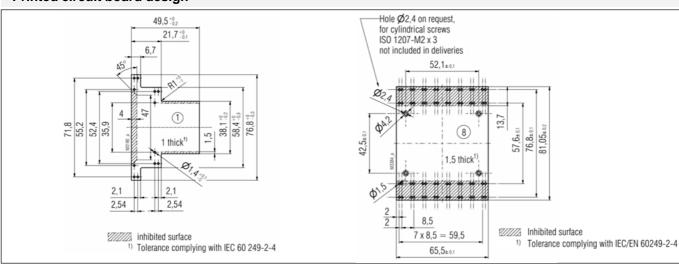
Exploded view



Dimensions Enclosure for horizontal PCB



Printed circuit board design



E. DOLD & SÖHNE KG • D-78114 Furtwangen

